



CURTAINS THAT FOLLOW YOUR SCHEDULE

Use the "Schedules" function to create the perfect morning/evening routines by setting Shelly Plus 2PM to open/close the curtains in your home at pre-set hours every day.

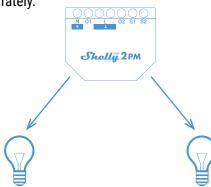
AWNING THAT FOLLOWS THE FORECAST

Set Shelly Plus 2PM to close your garden awning in case of a strong wind to prevent it from breaking.



CONTROL 2 LIGHTS WITH ONE DEVICE

Shelly Plus 2PM allows you to control and monitor two different circuits, measuring their consumption separately.



Wi-Fi operated

-

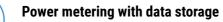
*

 $\overline{\heartsuit}$

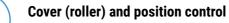
Connect Shelly Plus 2PM to your Wi-Fi network. No HUB required.

Bluetooth

Add devices guickly and easy via Bluetooth connection, using Shelly Cloud App.



Provides precise monitoring of the power consumption.



Control two-directional AC motors and set your desired position.

Wide range of voltage support

Can be powered by 110-240V AC & 24V DC, and supports up to 10A per channel and 16A total.

Extremely fast processor For immediate command execution and notification.

Enhanced safety Over-temperature protection for prevention of failures.

Enhanced security

MQTT and WSS support, TLS and custom certificates support for a broad range of use cases.

Improved API interface

Broad range of cloud connections and local integrations.

No hub required

Control directly and without a hub through your smartphone with Shelly Cloud App.

Highly compatible

Use with your preferred home automation platforms and voice assistants.

NEXT GENERATION 2-CHANNEL RELAY WITH COVER AND POSITION CONTROL

Shelly Plus 2PM allows automation of roller shutters, blinds, curtains, awnings, gates, and any bi-directional AC motors. Two integrated precise power meters allow you to measure the consumption for each channel separately. Shelly Plus 2PM has scripting functionalities for customized features and even more intuitive automation.

TECHNICAL SPECIFICATIONS

Power supply	 110-240 VAC, 50/60Hz 24 VDC ±10%,
Max load per channel	10 A
Max. device load	16 A
Complies with EU standards:	 RE Directive 2014/53/EU LVD 2014/35/EU EMC 2014/30/EU RoHS2 2011/65/EU
Working temperature	-20°C ÷ 40°C
Max RF output power	20 dBm
Wireless/WiFi Protocol	802.11 b/g/n (2.4 GHz)
Frequency:	2412 - 2472 MHz
Operational range (depending on local conditions)	 up to 50 m outdoors up to 30 m indoors
Dimensions (HxWxL)	42x37x16 mm
Electrical consumption	< 1,4 W
Wire cross section range	0.5 ÷ 1.5 mm²



www.shelly.cloud

USE SHELLY PLUS 2PM TO AUTOMATE:

✓ Blinds

- ✓ Roller Shutters
- ✓ Curtains
- ✓ Awnings √ Garage Doors
- ✓ Lights

Shelly Product catalogue **2022**



