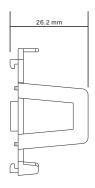
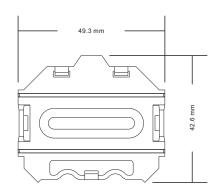
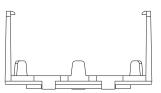


Important: Read All Instructions Prior to Installation

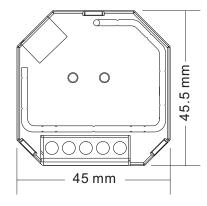
Function introduction

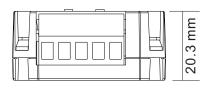




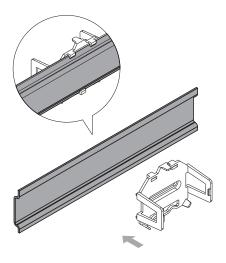


This DIN rail mounting clip is developed to mount the mini in wall module on a 35mm DIN rail. It is applicable to all devices with the casing design as follows:

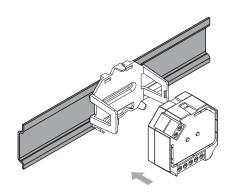




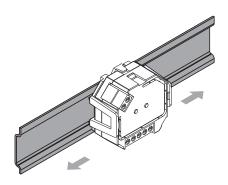
Installation



Step 1: Clip the mounting clip onto DIN rail.



Step 2: Install the device onto the mounting clip in the correct direction.



Step 3: The device can slide freely on the DIN rail.